CH>RITY CH>LLENGE




TRIP NOTES

BELIEVE ACHIEVE INSPIRE

MAASAI BUSH TREK TANZANIA

Fri 24 Jun - Sat 02 Jul 2016



OVERVIEW MAASAI BUSH TREK - TANZANIA



In aid of your choice of charity

24 Jun - 02 Jul 2016

9 DAYS | TANZANIA | CHALLENGING

This exciting challenge takes place in the wild African bush, home to several Maasai communities. Perhaps the most revered of the great African nomadic tribes, the Maasai are the fiercest of warriors, but struggle to retain their modest lifestyle in modern times.

Led by Maasai guides, we begin from the bottom of Mt. Longido (2,590m), trekking across the floor of the Great Rift Valley to the foothills of the Crater Highlands.

Expect to be captivated by the beauty of this incredible region, otherwise known as "the Cradle of Mankind". The spectacular route passes Mt. Kitumbeine, the game-filled plains of Nagarirat and the escarpment of the Rift Valley.

- Trek across the floor of the Great Rift Valley to the foothills of the Crater Highlands
- Travel alongside the Maasai people, one of Africa's great nomadic tribes
- Walk in the shadows of some of Africa's most impressive peaks
- · Many opportunities for incredible game-viewing
- Your trek will bring important community funds to the Maasai regions you encounter











YOUR CHALLENGE DAY BY DAY

DAY 1 Fri 24 Jun

Day 1: International departure from London

Meet the rest of the team and a Charity Challenge representative at the airport for the long-awaited night flight to Kilimanjaro International Airport.

DAY 2 Sat 25 Jun

Day 2: Drive to Big Rock Camp and trek to Longido (approximately 10kms)

After touch down, we drive to Big Rock Camp in the foothills of Mt. Longido. The afternoon will be spent on an acclimatisation trek in the African bush, to familiarise participants with the environment and equipment. Conditions are likely to be very hot and dry and unlike anything you are used to, so take today to ease in gently. Overnight at camp.

DAY 3 Sun 26 Jun

Day 3: Longido to Kitumbeine (approximately 22kms)

The day begins with a 20km drive into the bush. From here it's a tough 22km trek towards the majestic volcano: Kitumbeine. Passing Maasai villages and herdsmen, we catch our first glimpse of Ol Doiyno Lengai (2,960m), the most sacred Maasai mountain in the region. The trail en route to Kitumbeine Village is sandy and rocky. About 2kms beyond the village is Kitumbeine Camp, where we overnight.

DAY 4 Mon 27 Jun

Day 4: Kitumbeine to Nagarirat (approximately 10kms)

The environment gets hotter and drier, but the payoff is fantastic game viewing. Look out for zebra, gerenuk, giraffe and countless birds.

The trail is rocky and dusty, so face masks are recommended. Today and tomorrow the route crosses a low saddle between Mounts Kitumbeine and Gelai. Midway is the old swamp of Nagarirat - now a dust bowl. Tonight's camp is high up, with awe-inspiring views.

DAY 5 Tue 28 Jun

Day 5: Across Dustpans of Nagarirat to Gelai (approximately 10kms)

Today we climb into the foothills of Gelai. Prepare to be challenged as there are many uphills and it can be rocky underfoot. The night will be spent at Gelai Village campsite, a few minutes' walk from the village itself. Our challenges have helped to fund and build new classrooms for the community here.

DAY 6 Wed 29 Jun

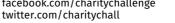














ITINERARY MAASAI BUSH TREK - TANZANIA

Day 6: Sunken Crater & the Lava Plains (approximately 22kms)

Rise and shine early to trek across untamed bush towards the Sunken Crater (22kms). Our efforts bring us closer to the escarpment of the Rift Valley, rising from the bush up to the Ngorongoro Crater Highlands. Today's trek will be the hottest so far, so pack sun block, reflective clothing and wide-brimmed hats. However, temperatures can fall dramatically after dark. Camp at the rim of the crater.

DAY 7 Thu 30 lun

-

Day 7: Return to Arusha

Breakfast will be served super early, after which it's time to bid farewell to the support team and head to Arusha. The guide will join you for lunch and some shopping, after which you are free to relax by the pool or explore some more. Overnight at hotel.

DAY 8 Fri 01 Jul

-

Day 8: Arusha and transfer to airport

There's still time to see anything you may have missed in Arusha this morning. Later the group will transfer to the airport for the overnight flight back to Britain.

DAY 9 Sat 02 Jul

-

Day 9: Arrive in UK

As we touchdown in the UK it's time to head to arrivals to find your family and friends – but not before swapping details with your challenge companions.

NB

The itinerary is there as a guide and may change due to unusual weather patterns, wildlife movements, the strength of the group, and so on. We will do our very best to keep to the set itinerary; however we cannot be held responsible for any last minute changes that might occur. In all such circumstances, your expedition leader will have the final say.













HOW TO FUND YOUR CHALLENGE

This page provides you details of the costs of your challenge. The costs below are per person.

SELF FUNDER	MINIMUM SPONSORSHIP	FLEXI
-	-	-
Pay a registration fee of £375.00 when	Registration fee of £375.00 when you	Registration fee of £375.00 when you
you book	book	book
Then a balance of £1887.00	Raise a minimum of £3850.00 for your	Then £375.00 towards challenge costs
(8 weeks before your challenge)	charity.	(8 weeks before your challenge)
Raise as much as you can for your		Raise a minimum of £3085.00 for your
charity.		charity.

WHAT'S INCLUDED

Before you go

- Access to your own password protected account including support materials and training schedules
- Risk assessment and emergency management planning
- Public liability insurance
- Discount on personal equipment from The Outdoor Shop, Outdoorhire, Cotswold Outdoor and Nomad Travel Stores
- Access to "ask the expert" re your kit requirements
- · Access to training weekends (optional and at additional expense)
- Warm up exercise routines
- 16 and 20 week trek/bike training schedule
- · Fitness training notes
- Sponsorship forms (online and hard copy)
- · Template press release
- · A-Z of fundraising ideas
- Support materials (itinerary, kit list, fact file, Q&As, health notes, travel tips, responsible travel policy and guidance)
- Fundraising advice

On your challenge

- International flights to and from the UK (including all known UK air taxes, and fuel surcharges, at the time of costing)
- Internal road and air transfers as per the itinerary
- Accommodation during the challenge (usually in
- Three meals a day (unless otherwise stated in the itinerary)
- Drinking water on challenge days
- Entrance fees to national parks or other places of interest visited on the itinerary
- All ground staff including English speaking guide, drivers, cooks, and porters
- Full back-up support including first-aid qualified staff and first-aid supplies
- Activity equipment such as bikes, tents and rafts as per the challenge activity
- A donation to a community project in one of the countries in which we operate
- A contribution towards funding the reduction of carbon emissions through Climate Care's portfolio of award winning projects
- A Charity Challenge T-Shirt
- All challenge management before, during and post event

WHAT'S NOT INCLUDED

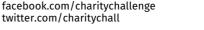














Before you go

- _
- · Travel to and from the UK airport of departure
- · Visa
- Vaccinations (please check Trip Notes for requirements)
- Travel Insurance (you can buy at time of booking or in your Account Area, or provide your own policy details)
- · Clothing and equipment listed on your Kit List

THE DETAILS

On your challenge

- · Tips
- Departure Tax (if applicable)
- · Personal spending money
- Any other specific items listed as not included in your Trip Notes

Fundraising deadlines

You will need to send your sponsorship money to the charity as you raise it. At least 80% of the minimum sponsorship required must be sent to the charity 10 weeks before departure (by 15/04/2016), and the remaining 20% within 4 weeks of completing the challenge (by 30/07/2016). If you have raised the necessary funds, the charity will then pay the balance of your challenge costs. The charity benefits by keeping the remaining sponsorship money and every pound over and above that you raise.

Prices include all known air taxes

We include ALL known air taxes (including fuel) at the time of costing. Many companies do not include air taxes at all, and clients are therefore hit with a surcharge of three or four hundreds of pounds just before departure. Our aim is to provide you with transparent pricing and clear instructions as to what is included in our prices and if applicable what isn't.

Typical group size

The typical group size is 16 - 25 participants

Small group supplement

The costs and sponsorship levels on our website are based on a minimum of 16 participants. We can run this trip with 10-15 people, but there will be a small group supplement of £75. This is payable by your charity if you book under the Minimum Sponsorship or Flexi options, and by yourself if you choose the Self Funder option. We will notify you 12 weeks before departure if this is necessary.
















Optional extras

Business class upgrades*
Travel insurance
Single room supplements*
Extensions at end of trip*
Trek/bike training weekends*
(*subject to availability)

Travel insurance

Your safety when travelling with Charity Challenge is our main concern, which is why it is a booking condition that you have a suitable travel insurance policy, which covers you for the adventurous nature of your challenge, the activities you are undertaking, and the altitudes. We have chosen to partner with specialist travel insurance providers Campbell Irvine, who offer cover for an extensive number of adventurous activities. Cover is available directly from Campbell Irvine for most European residents and includes cover for emergency medical and repatriation and for your cancellation or curtailment of the challenge. Full details including costs may be found at

http://www.campbellirvinedirect.com/charitychallenge.













Should I take gifts or clothes for the locals?

It is a nice gesture to give the local children small gifts, but we actively discourage the giving of sweets or money, however small, because this encourages begging. It is better to bring pencils and notebooks for the schools in the villages you will be passing through. Please give any gifts or donations to the tour leader as they will know who to distribute it to. We will be investing money into a local community project to help improve local living conditions.

Challenge Training

If you would like to get a feel for our challenges ahead of your departure, why not consider booking on a 1 or 2 day **UK Challenge?**

We have a variety of challenges, covering all levels of difficulty, taking place in stunning National Parks across the UK that are led by highly qualified and experienced expedition and mountain leaders. These challenges will give you the perfect opportunity to monitor fitness levels, test out your kit, meet people in the great outdoors, share fundraising stories and gain valuable advice and support for the challenge ahead. We encourage participants to make use of our highly knowledgeable leaders and ask them any questions you may have about clothing and equipment, expedition health and wellbeing, trekking skills, walking techniques and teamwork!

We are offering all participants 50% off the registration fee when you book on one of the UK challenges listed via the link below. Just use the code TRAINING when booking. T&C's - you must have an active booking on a challenge to avail of this offer. Discount cannot be used in conjunction with any other offer. Find out more here

Training

A good level of fitness is definitely required. Anyone who leads a fairly active and moderately healthy lifestyle should be able to complete the challenge, as long as they train regularly over a period of at least three months leading up to it. Don't forget that the temperature and climate will be different from the UK, and that you will be exercising constantly for a number of days.

In your Charity Challenge account you will find more comprehensive Fitness Training Notes. You can also look to join one of our training weekends.

Safety

Charity Challenge considers the safety of all of its participants and staff to be a top priority, and as such we have set up one of the most advanced and thorough safety management systems in the industry. In a nutshell, Our Challenge Safe brand formalises our ethos when it comes to safety, and brings together the procedures and risk management strategies that we use to audit all aspects of our challenges, from vehicles to accommodation to the activity itself. Your welfare is paramount!

In terms of your Maasai Bush Trek, there are a couple of important points that you should be aware of:

- You will be trekking through the African Bush

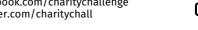














- Terrain can be sandy and rocky
- Basic toilet and shower facilities

Phone and WiFi

There is wi-fi at the hotel at the end, but not on the trek. Phone signal is available, but intermittent.

There is no opportunity to recharge any electrical equipment during the trek, but if you want to bring a solar charger these can work well to charge phones. There are charge points in your rooms at the hotel.

Toilets

We arrange basic long drop toilets in the camps. Your camp team will provide washing bowls of warm water as you arrive at camp at the end of the day's trekking, and there will be shower tents with canvas bush showers specially set up at most of the camping places. Please be aware that sometimes local water can be in short supply – if this is so at the time of your visit, we will not provide daily showers, we shall offer on certain days only showers for half the group. The other half will receive bowls of water for washing. The following day the procedure will be reversed. Please take plenty of wet wipes and anti-bacterial hand gel with you. There are no toilets on the trek route during the day, so you must make sure you bury all waste, and carry out wet wipes.

Clothing and equipment

Good quality, durable kit could mean the difference between a fantastic challenge experience and an uncomfortable one. For this challenge, waterproof, well-worn in boots will be indispensable, particularly coupled with some really good quality walking socks. You don't need a clean pair every day, but enough to make sure you have dry socks each morning. The benefits of a comfortable day sack cannot be underestimated, so make sure that you train with this. Other essentials are high quality gore-tex waterproof and windproof jackets and trousers, and technical/wicking t-shirts rather than cotton shirts. Walking poles are also recommended, as a preventative as well as for anyone with any pre-existing leg injuries or niggles. A full kit list for this challenge can be found here and once you book you will have access to kit discounts with our partners The Outdoor Shop, Outdoor Hire and Cotswold Outdoor.

Food & Drink

There will be a hot breakfast (porridge, eggs, toast, tea and coffee) to start the day, a packed lunch in the bush, and a filling hot meal in the evening (soup, followed by rice, potato or pasta and sauce, and usually fruit for dessert.) We hope to provide some drinking water which has been purified, but because of limited water availability in such remote areas, bottled water will be available to buy every day at camp (\$1.50 per 1.51). Whilst we do everything to purify enough water for everyone, please take your own purification tablets too in case it is necessary. Please let Charity Challenge know prior to departure if you have any specific dietary requirements or allergies.

Do we need to take our own sleeping bags and mats?













Yes, you will need to bring a light sleeping bag. A sleeping bag liner, which can be used in place of your sleeping bag if you get too hot, is also advisable. You are also advised to bring a foam sleeping mat – there may be mats provided; however, for your comfort you should bring your own – two mats will work better than one! Do not bring Thermarests because of the thorns. Also see Kit List.

Accommodation

Camping throughout the trek is in two person tents. There will be toilet and shower tents, an awning for restaurant and a small bush bar selling drinks and bottled water. Maasai warriors will guard and guide your group in partnership with your own support crew of qualified guides, camp team and drivers. At the end of the trek, you will be staying in more comfortable accommodation in a hotel. If you are travelling with a friend or partner who you wish to share with, please let Charity Challenge know in advance.

What happens if I fall ill, can't keep up or there is an emergency?

The event is not run as a race and there is always a large discrepancy in people's walking ability. This is allowed for. There will be a staff member at the back of the group at all times to ensure that you are not left behind and can take things at your own pace. In the event of an emergency, one of our backup vehicles will take you to the nearest clinic. We are always in contact with the backup vehicles by radio and also with the Arusha office. Quality medical services are available in Nairobi.

Typical day

During the trek you will be walking for up to 22 kms a day. Depending on the weather and the day, rest/water stops will be set up regularly, where you can regroup, rest and relax while drinking water and eating your snacks. Lunch will be a packed lunch stopping in a reasonable spot. You will get to your campsite in the afternoon where you can relax, have a drink and eat your dinner.

Level of Difficulty

The Maasai Bush Trek is graded as "challenging".

You can tell your supporters that on your Maasai Bush Trek you will be:

- Trekking up to 22km per day.
- Battling the heat in the Rift Valley and Crater Highlands.
- Sleeping in a tent for 5 nights

Responsible Tourism

At Charity Challenge we are committed to sustainable and responsible tourism, and work closely with bodies such as the International Porter Protection Group and Climate Care to ensure that our challenges benefit the local environments and communities in which they take place. We ensure that all rubbish is disposed of responsibly, and













following local guidelines on cultural and environmental protection and respect, we aim to limit our impact on the natural environment. In addition to taking these practical steps to ensure that our challenges are sustainable, we also make a contribution each year to a number of local community projects, so as to give something back directly to the communities that we visit. Since 2000 we have donated almost £200,000 to such projects, supporting a range of initiatives, including schooling for children in Africa, shelter for street children in Brazil, and Orang-utan conservation in Indonesia. We recommend that any gifts brought over for children are given to the UK challenge leader and distributed where needed by them and our local Ground Agent. If you wish to do more, you should consider buying drinks, postcards and souvenirs from the local vendors. For many, it is their sole source of income. For more information, please visit our Responsible Tourism pages, where you will be able to view a list of the projects that we currently support.

Luggage allowance and valuables

Luggage should be kept to the absolute minimum – details of what to pack are provided in your Kit List. You will need to carry a daypack during the day while the luggage vehicle will carry your main rucksack. Your daypack should be about 35-litre capacity. NB. You should take a soft-sided bag or rucksack as hard suitcases are too unwieldy. Your main pack should be 70-80 litres capacity. On your outward journey, please wear your trekking gear, hiking boots, and carry a spare change of clothing in your hand luggage. No formal clothes are needed.

While we will do everything to provide adequate safety for the group and security for your possessions, the general rule is that if you don't need it, don't bring it. This includes jewellery, necklaces, rings and even watches. Your passport and money should be kept on you at all times. The camps will be watched over by Maasai guards at night.

Terrain

This trek takes place in the wild African bush – home to several Maasai communities. Terrain will be dry and bumpy varying along the way.

Climate

There are two Maasai Bush Treks in 2016 giving you the chance to experience the best of both seasons. In June it will be just after the rainy season where the land will be lush and green. October is the dry season meaning you get the traditional bush experience. However, weather has been very unpredictable in East Africa in recent years, and it is remotely possible that it will rain, especially near to Ngorongoro in October. The temperatures can range from around 32c rising to 38c at noon, and lowering to 25c as afternoon welcomes the evening.

Leadership

We employ a number of first aid qualified challenge leaders, all of whom speak fluent English. They will be ultimately responsible for the running of the itinerary and the safety of your group. The itinerary is there as a guide and may change due to unusual weather patterns, the strength of the group, and so on. While we will do our very best to keep to the set itinerary, we cannot be held responsible for any last minute changes that may occur. In all such circumstances, your challenge leader will have the final say.














INFORMATION MAASAI BUSH TREK - TANZANIA 12

Group Size

Each group is intended to be a minimum of 16 people in order to run and a maximum of approximately 25 people due to the wilderness environment in which the challenge takes place. We will be able to run this challenge for 10 to 15 people by charging a small group supplement of £75 which will be added to your final balance invoice (self funders) or charged to your charity (minimum sponsorship or flexi).

Insurance

It is a condition of booking that you have a suitable travel insurance policy whilst participating on the challenge. We have a special policy which covers among other things, medical (emergency, evacuation and repatriation) arrangements, cancellation and curtailment of the challenge, and more specifically for the adventurous activities undertaken on this challenge. If you have your own travel insurance policy, you must ensure that it provides at least the same level of cover as our recommended policy, including protecting the charity in the event of your cancellation 56 days or less prior to departure. If you choose not to purchase our recommended policy when you book we will send you a disclaimer which you should complete and return.

For more general travel insurance questions, please refer to our main <u>FAQs page</u>.

Flights

You will be flying overnight from London to Kilimanjaro airport, this will either be via Nairobi or Addis Ababa depending on the group flights. Your flight tickets will be issued to you upon departure at the airport. If for any reason we cannot get the connecting flight to Kilimanjaro airport you will be transferred overland from Nairobi to Arusha or Marangu, this transfer can take from 6-9hrs, depending on the road conditions. If you choose to book your own flights you must confirm with the Charity Challenge office before paying otherwise you may be liable for your included group flights (please contact flights@charitychallenge.com for further assistance). Please note that we are unable to arrange transfers between the hours of 21:00 and 06:00 due to safety issues, so please avoid flights that arrive during this period.

Vaccinations

Nomad Travel Stores Medical Centre recommended the following vaccinations: diphtheria; tetanus; poliomyelitis; hepatitis A; typhoid. Please check the latest advice regarding whether you will need a yellow fever certificates as this often changes. If you are over landing into Tanzania or have a long lay over in an 'at risk country' you may require this for entry.

Vaccines sometimes advised: tuberculosis; meningococcal meningitis; hepatitis B; rabies; cholera. Malaria precautions are essential in all areas below 1800m, all year round. Avoid mosquito bites by covering up with clothing such as long sleeves and long trousers especially after sunset, using insect repellents on exposed skin and, when necessary, sleeping under a mosquito net. Also see Health notes. *Requirements change and these are recommendations only* For the latest information please see www.nomadtravel.co.uk/pages/travel-vaccinationcountry-guide or www.fitfortravel.nhs.uk.

Visa

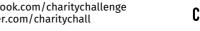














Your full ten-year passport must have at least six months left to run from the end of the challenge. You will need a Single Entry Tourist Visa to enter Tanzania. 3 months prior to departure we will provide you with the necessary application form and details to apply. You will need to send the form special delivery along with 2 x passport photos & £40 by postal order from the Post Office made payable to the 'Tanzania High Commission' or deposit in cash to Barclays Bank – see notes enclosed with visa form. Allow two weeks to get the visa by post (it is strongly suggested that you also enclose a pre-paid special delivery envelope for the safe return of your passport with the visa). Alternatively you can obtain it, in person, at the Embassy. The visa is valid for three months and becomes valid from the date of issue so make sure you do not apply too early otherwise it will run out before you arrive in Tanzania. If you are travelling overland to/from Nairobi you will also need to pay for a transit visa on arrival in Kenya and when re-entering Kenya prior to departure. This you will need to obtain at the airport or when crossing the border and costs approx. US\$20 / £10 /€40. Nb. if you are just in transit in Nairobi and will not leave the airport you will not need a transit visa.

Money

Currency: The Tanzania shilling is a soft currency and you cannot obtain shillings before leaving the UK. US dollars are accepted in most places and should be used in country. Tanzanian Shillings cannot be exported, therefore should be reconverted against your currency declaration form.

Exchange: The Bank of Tanzania performs all currency transfers; all other offers of currency exchange are illegal. There are also foreign exchange bureaus in most towns and cities where you can change cash or travellers' cheques at the prevailing free market exchange rate. The best currency is the dollar (US). For up to date currency exchange, go to: http://www.xe.com/

Credit cards: Major credit cards are sometimes accepted at larger hotels. Other than that their use is limited and are not generally accepted in restaurants, shops etc. Bring enough money and do not carry all your cash on you. Cash point machines, which allow the use of Visa & MasterCard etc with a PIN, can be found in Dar es Salaam, Arusha and Marangu, but are rare in smaller towns.

Travellers cheques: Travellers' cheques are recommended; the US dollar is the most widely accepted currency

Spending money: You will not need to carry a large amount of money during this trip, and other than at the start and end of the trek, you will be in the bush away from any foreign exchanges or banks. There will be a bush bar (cash payments only) during the trek and again in the lodges there will be bars and shops. We recommend that you take a sufficient amount of cash. Somewhere in the region of £200 in US dollars should be enough to cover presents, tips, and drinks. Please note that there is no opportunity to obtain Tanzanian shillings before the start of the trek. You will be able to make purchases in dollars so you should bring low denominations. If you want Tanzanian shillings you will be able to exchange money and cash travellers cheques at the end of the trek at the lodge for tips and final gifts.

Tips: Tipping is personal and at your sole discretion. You should only tip if you feel that you have received good service. We recommend approx. US\$70 for the entire trip which should be given to the challenge leader at the end of the challenge, who will distribute it among the support team. In the event that a particular member of staff gives you extra service you might leave him spare trekking gear at the end. If you do want to give one member of staff an extra tip, please also leave this until the end and allocate over and above the recommended tipping amount. Make sure you have plenty of \$1 dollar bills for tipping.













TESTIMONIALS MAASAI BUSH TREK - TANZANIA 14







It was remarkable to be so remote and to I have just had the most fascinating see the real African Bush and how little the Maasai tribes live with. They are so happy with so little - we really have too many material things at home!

Joy Mitchell



"Real" Africa where, for 5 days, we saw no-one else apart from our group and the Masaai people. A humbling and lifechanging experience and never to be forgotten.

11

An incredible few days where we were all experience of my life. We were trekking in physically and emotionally challenged. I would recommend to everyone.

Emmi Matsunaga

Estelle Nicol











